
# All of Us Database: Research Opportunities & Impact April 20, 2022



## Faculty: Monica J. Rodriguez, MS

## Moderator: Carole Treston, RN, MPH, ACRN, FAAN



# Association of Nurses in AIDS Care (ANAC) Mission

ANAC fosters the professional development of nurses and others involved in the delivery of health care for persons at risk for, living with, and/or affected by the human immunodeficiency virus (HIV) and its comorbidities. ANAC promotes the health, welfare and rights of people living with HIV around the world.



# Housekeeping

- Participants lines are muted during the webinar
- Please type questions and comments in the Question or Chat area
- There will be a Q & A session at the end of the webinar, if time allows





# Nursing Continuing Professional Development (NCPD)

# ANAC will provide 1 contact hours of NCPD on completion of this activity.

To receive a certificate of completion, attendees must:

- · Be registered to attend
- View today's webinar presentation
- Complete the online, post-activity evaluation. You will receive a link to the evaluation by email.

## The deadline to claim contact hours is April 19, 2023.



ANAC is accredited as a provider of nursing continuing professional development by the American Nurses Credentialing Center's Commission on Accreditation.

NCPD questions? Email



Julie@anacnet.org

# **Desired Learning Outcomes**

On completion of today's webinar, participants will:

- Describe the diversity of participant data that create robust All of Us data sets
- Discuss the potential for nurse and other clinical researcher projects thru the All of Us Research Hub
- List strategies that strengthen the researcher pipeline thru the All of Us program



# Disclosures

The planners and presenters of this educational activity have no relevant financial relationships with ineligible companies to disclose.





# Utilizing the All of Us database: Research Opportunities & Impact

April 20, 2022

Monica Rodriguez, MS Pyxis Partners

# **A I of US** RESEARCH PROGRAM









4

An understanding of the various data points that we are collecting.

An understanding of the potential for research projects through the *All of Us* Research Hub.

An understanding of the rich and diverse data set currently available.

A chance to learn about current research opportunities for growing a diverse researcher pipeline.



# What is the All of Us Research Program?

# One of the largest, richest, most diverse biomedical datasets of its kind



**Data in the Researcher Workbench** 

**329,000+** Participants



80%

are from underrepresented communities

**50%** are racial and ethnic minorities

To accelerate health research and medical breakthroughs to enable individualized prevention, treatment, and care for all of us



Nurture partnerships for decades with at least a million participants who reflect the diversity of the United States



Deliver one of the largest, richest biomedical datasets that is broadly available and secure

6	77	
Ч	$\sim$	
Y		

Catalyze an ecosystem of communities, researchers, and funders who make *All of Us* an indispensable part of health research

## **Two Methods of Enrollment**



## HEALTH CARE PROVIDER ORGANIZATIONS

**DIRECT VOLUNTEERS** 

## **Current Protocol**



Enroll, Consent and Authorize EHR

> Recruiting 18+ years old initially; plan to include children in future

Online, interactive consent

Includes the authorization to share EHR data and decide if they want their genomic data returned

d	Answering Surveys	Physical Measurements*	Provide Biosamples*	Wearables and Digital Apps
	<ul> <li>Current Surveys:</li> <li>The Basics</li> <li>Overall Health</li> <li>Lifestyle</li> <li>Health Care Access &amp; Utilization</li> <li>Personal &amp; Family Health History</li> <li>Social Determinants of Health</li> </ul>	Blood pressure Heart rate Height Weight BMI Hip circumference Waist circumference	Blood (or saliva) Urine specimen Biosamples will be stored at the program's biobank	Share data from wearable fitness devices, starting with Fitbit <i>Coming soon:</i> Integrated apps to track mood & cardio-respiratory fitness
	Additional surveys will be released on an ongoing basis	*Based on diverse sampling and capacity	*Based on diverse sampling and capacity	

## **Consent and EHR Authorization**



- Participants must be 18 years or older
- Online video consent
- Consent process includes authorization to share EHR data with researcher

#### Agree to Share Your Electronic Health Record (EHR)

As part of the consent process, we will also ask you to agree to share your electronic health record (EHR). Sharing your EHR is your choice. If you decide not to share your EHR, you can still participate by answering health surveys. But you will not be asked to take part in some other aspects of the program.



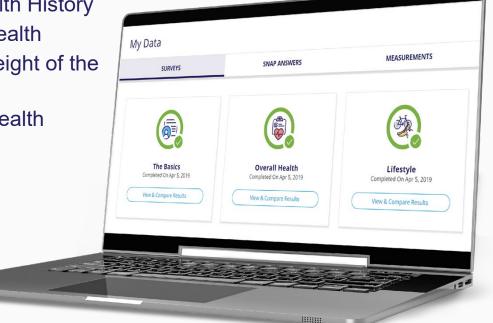
Initial Data Types	Expanded Data Types (May Include)
<ul> <li>Demographics</li> <li>Visits</li> <li>Diagnoses</li> <li>Procedures</li> <li>Medications</li> <li>Laboratory visits</li> <li>Vital signs</li> </ul>	<ul> <li>Clinical notes</li> <li>Radiology, cardiology, and other reports</li> <li>Mental health reports</li> <li>Substance abuse, alcohol use, and tobacco use</li> <li>More laboratory results, potentially including genomics</li> </ul>

# **Participant Surveys**

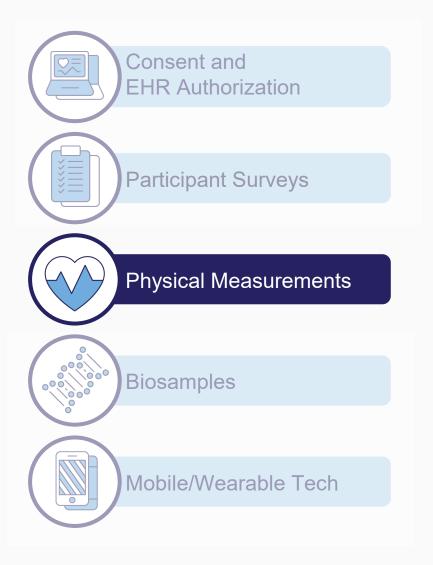


## **Current Surveys:**

- The Basics
- Overall Health
- Lifestyle
- Health Care Access & Utilization
- Personal and Family Health History
- Social Determinants of Health
- COPE (released in the height of the pandemic)
- Social Determinants of Health



# **Physical Measurements**

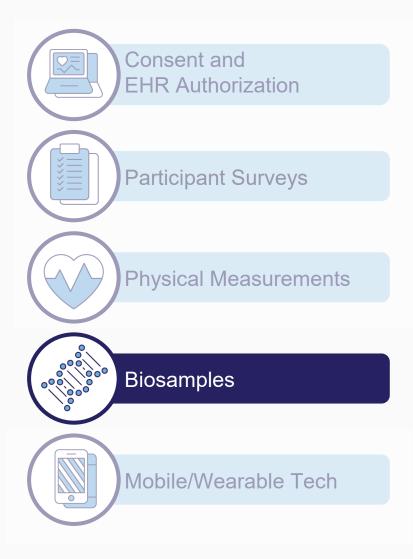


#### **Current Measurements:**

- Blood pressure
- Heart rate
- Height
- Weight
- BMI
- Hip circumference
- Waist circumference

	Date of Visit	:		
			Body Mass Index (BN	
				dy Mass Inde Groupings:
		: /	- Bit is BMI is BMI is 18.5 to 3	BMI is 44.9 25 to 29.9 i al overweight
Heart Rate Beats p	er Minute (BPM):		(These a	oply to everyone.)
on the right. This is t	o give you a broad lal" for an average p m this for many rea e, level of fitness, ar ns about your meas r health care provid nter at (844) 842-2 tes of Health (NIH) oople learn more ab	person. Your "normal" sons. These reasons nd general health. surements? er, or contact the 2855, or email offers many yout heart health.		
Visit: nhlbi.nih.gov/	health		Normal He	eart Rate Rar
pressure or heart		encern with your bloo and an evaluation by a		0-100 BPM

## **Biosamples**



## **Examples:**

- Blood
- Saliva
- Urine

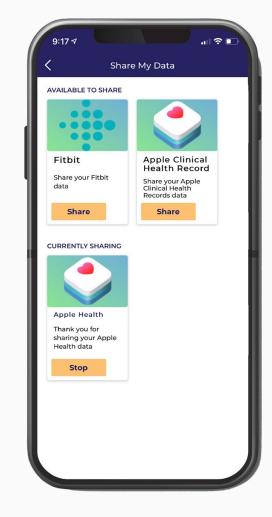


# Mobile/Wearable Tech



### **Examples:**

- Data from wearable fitness devices, including Fitbit and Apple HealthKit
- Additional integrations in the future



## **Genomics Plans**

### • Infrastructure

- Three Genome Centers: to generate genotyping & whole genome sequencing for one million or more participants
- **Genetic Counseling Resource**: to support the responsible return of information to interested participants

### • Return of Information

- Over time, the program anticipates providing several kinds of information of interest to participants:
- Traits and ancestry
- Drug-gene interactions
- Genetic findings connected with risk of certain diseases







The University of Texas Health Science Center at Houston









color

# Genetics Engagement Module (GEM) with Color

## **Ancestry Analysis**

#### Lactose Intolerance

Lactose intolerance means you have trouble digesting lactose contained in dairy products like milk or ice cream.

#### Linda, you are likely to be lactose intolerant.

#### What we looked at and why

ion

A position in your DNA was analyzed that influences how much lactase your body makes. Lactase is an enzyme that breaks down lactose, a sugar found in milk and other dairy products.

· People who do not experience lactose intolerance produce enough lactase enzyme and are usually able to digest lactose.

DNA marker	Your result 🔞
rs4988235	GG

Each of your parents provides you with a nucleotide at this position, but we don't know which parent gave you

### **Simple Traits**





Lactose intolerance

Asparagus odor detection

Earwax type



Cilantro preference

color



# **Scientific Framework**

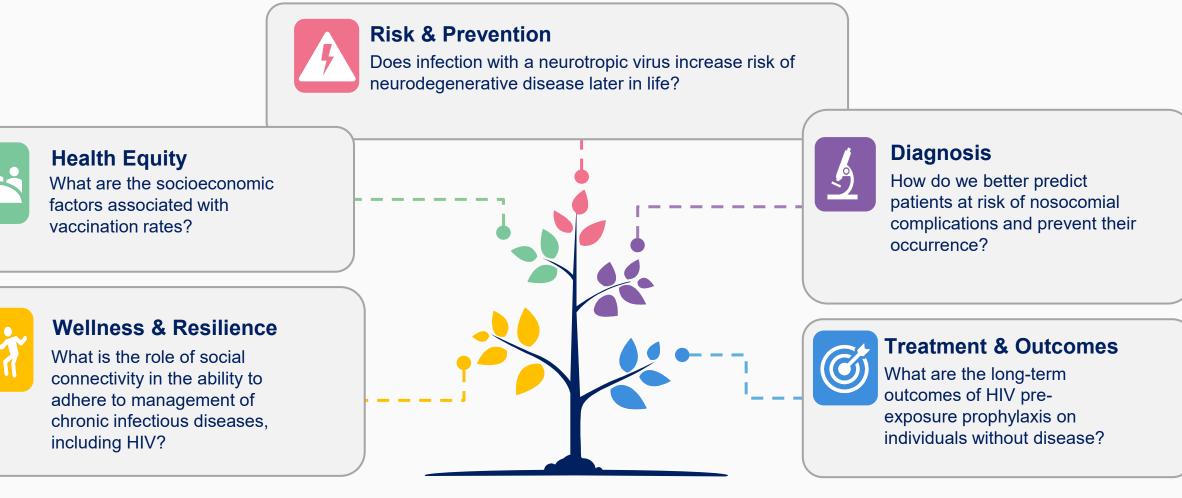
# **Scientific Framework**

## **Enable research that will:**

- Increase wellness and resilience, and promote healthy living
- Reduce health disparities and improve health equity in populations that are historically underrepresented in biomedical research (UBR)
- Develop improved risk assessment and prevention strategies to preempt disease
- Provide earlier and more accurate diagnosis to decrease illness burden
- Improve health outcomes and reduce disease impact through improved treatment and development of precision interventions

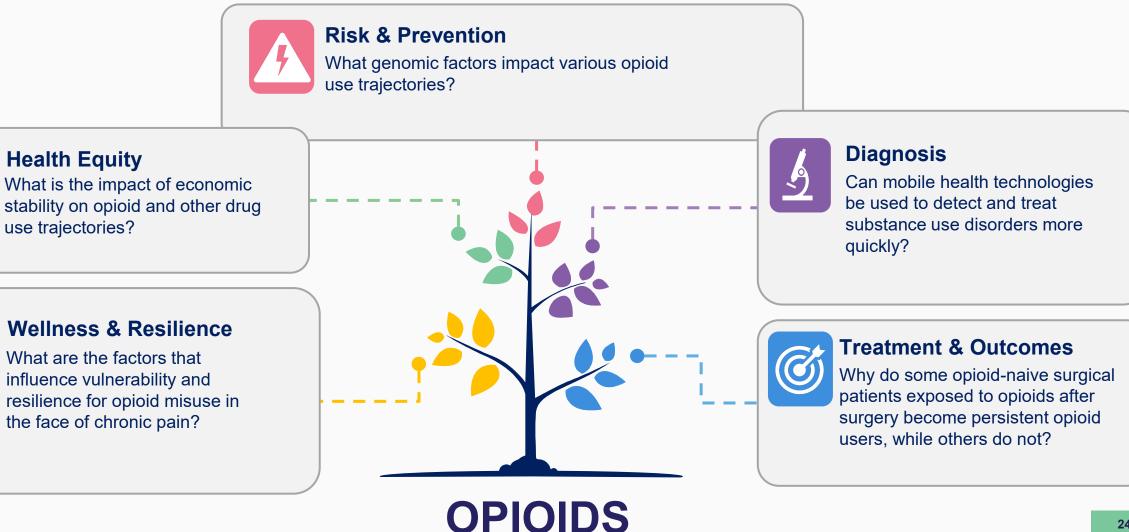


# **Example Use Case: Infectious Disease**



# **INFECTIOUS DISEASE**

# **Example Use Case: Opioid Use and Dependence**





# **Research Hub**

# All of Us Research: **How it Works**



1. Participants share their data with the All of Us Research Program through multiple sources. These data are sent to a secure cloud environment, managed by the Data and Research Center.

2. Participant data is received and funneled through a curation pipeline within a secure repository that connects to the Research Hub tools.



- All

3. Anyone can visit the Research Hub to learn more about the types of data All of Us makes available for research. The Survey Explorer and Data Browser offer more information about the unique data elements and let visitors browse aggregated participant data.

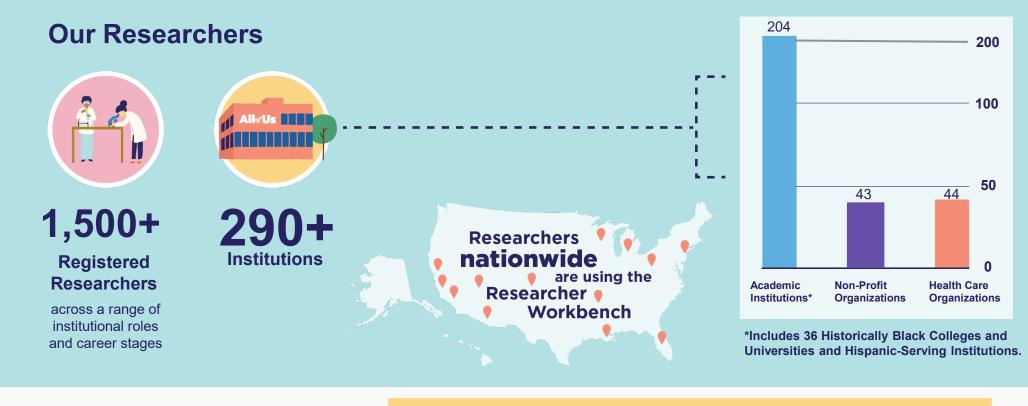
4. Researchers register and apply for access to the Researcher Workbench to analyze data.

interactive notebooks, and more.

5. Registered researchers in the Researcher Workbench can create research projects using collaborative workspaces, cohort-building tools,

6. Research underway can be viewed on the Projects Directory. Publications related to All of Us Research Program data are posted on the Publications page.

# And making them accessible to researchers across stages and settings



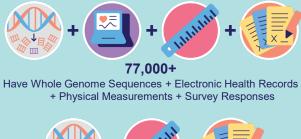
Figures accurate as of March 2022

**Research Currently Underway** 



# Including the first batch of genomic data available

### Genomic Data is Paired with Rich Phenotypic Data





**95,000+** Have Whole Genome Sequences + Physical Measurements + Survey Responses



**78,200+** Have Whole Genome Sequences + Electronic Health Records



3,500+ Have Whole Genome Sequences + Fitbit Records Representing >30% of all participant Fitbit records

## Within the Controlled Tier:



98,600+ Whole Genome Sequences



593,500,000+ Unique Variants

Represented and searchable through public genomic data browser



165,000+ Genotyping Arrays



Genomics Analysis Tools

Hail and PLINK in addition to R, Python, and Jupyter Notebooks

### **More Individual-Level Information**

- COVID-19 testing and diagnosis data
- Real dates of health events
- Residential location (first 3 digits of ZIP code)
- ICD codes



### **More Granular-Level Information**

Non-generalized, demographic data provided by participants

- Race and ethnicity
- Sex at birth
- Gender identity
- Sexual orientation
- Education
- Employment status

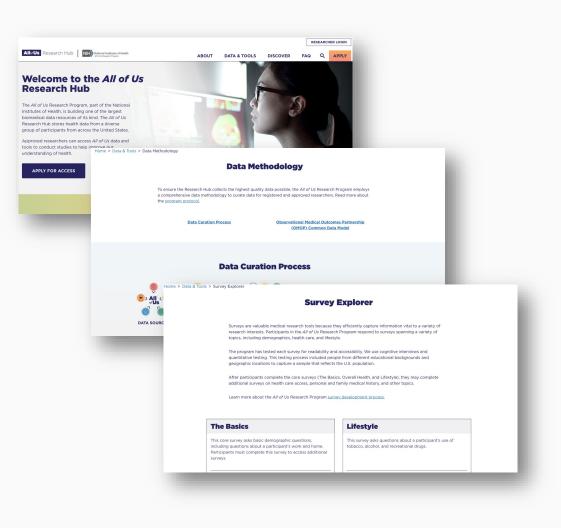
28

# **Research Hub Website**


0

## **ResearchAllofUs.org/explore**

- Goal: To provide more information about program data and tools.
  - Data Snapshots: broad cohort metrics
  - Data Browser: interactive tool
  - Survey Explorer: source information for participant-provided information
    - Researcher Workbench: restricted cloud-based platform designed to execute rapid, hypothesis-driven research



# **Tiered access levels enable discovery**



#### **Public Tier**

**Anyone** can visit <u>ResearchAllofUs.org</u> (the *All of Us* Research Hub) to learn more about the data available for research and explore aggregated participant data and summary statistics, with identifiers removed. Public resources include:

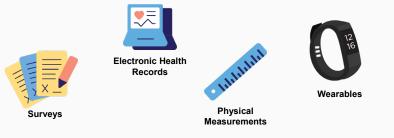
- Data Snapshots: Aggregated, public-facing overviews of participant characteristics and data types
- Data Browser: Interactive preview into the larger All of Us dataset through public-facing aggregate data
  - Currently includes participant-provided information such as surveys and physical measurements taken at the time of participant enrollment as well as electronic health record (EHR) data
- Survey Explorer : Collection of participant survey questions and source information
- Research Projects Directory: Information about each research project within the Researcher Workbench

### **RESEARCHER WORKBENCH**



#### **Registered Tier**

**Registered users** can access curated, individual-level data and a variety of research tools to conduct a wide range of studies.



#### **Controlled Tier**

Registered users with amended institutional agreements can access all of the data in the registered tier plus expanded and NEW data including:

- Expanded demographics
- Responses to entire COPE Survey
- COVID-19 EHR data
- Unshifted event dates
- Genomic data derived from WGS (~100k participants) and array genotyping (>165k participants)

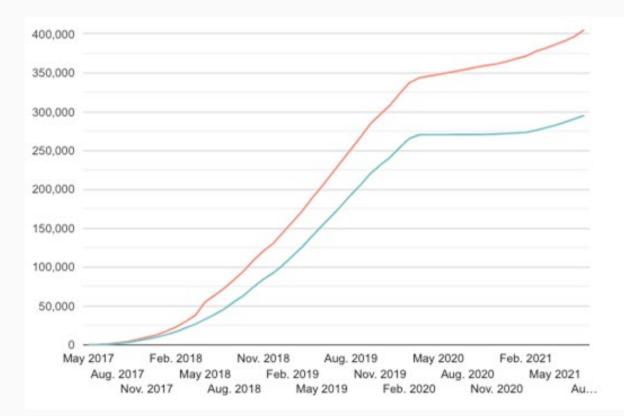


## (Updated 9/21/21)



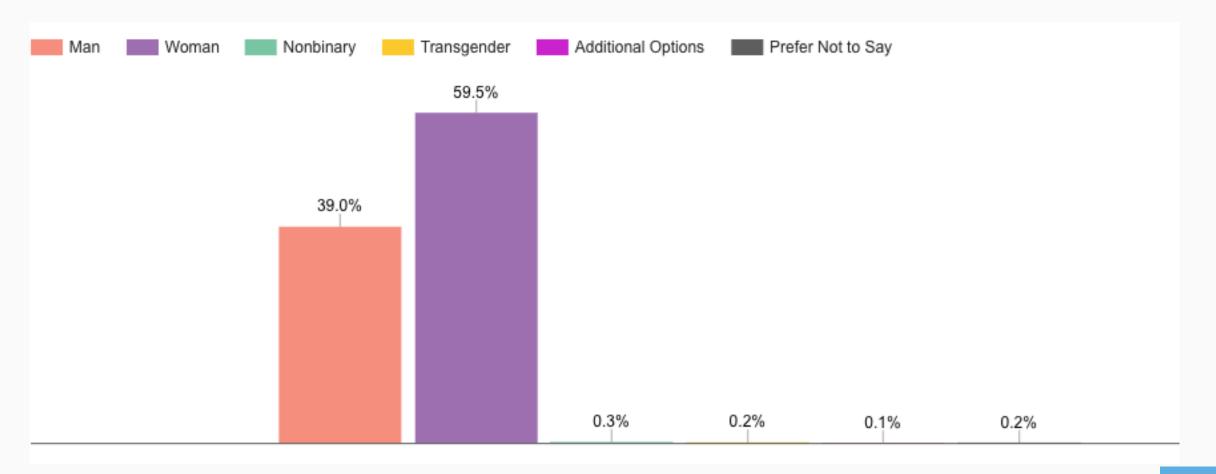
## **Enrollment Numbers**

The following numbers are approximated to protect participants' privacy. Numbers are updated as of September 20, 2021.



(Updated 9/21/21)

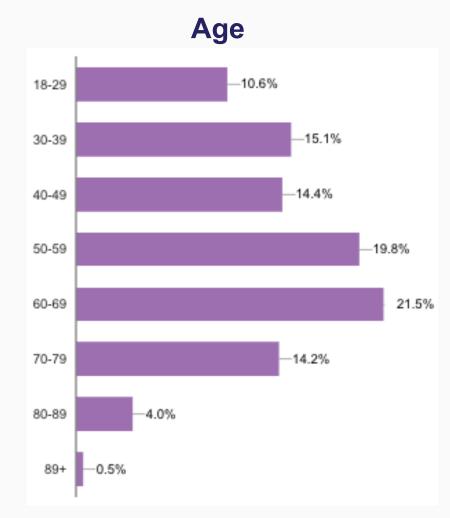
## **Gender Identity**



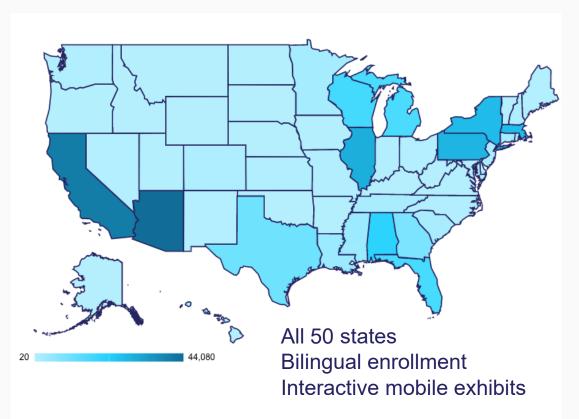
(Updated 9/21/21)

**Race & Ethnicity** White Asian Black, African American or African Hispanic Latino or Spanish More than one race/ethnicity Other Prefer not to say 47.4% 21.3% 17.0% 6.5% 2.9% 2.9% 0.7%

(Updated 9/21/21)



## Geography



# All of Us Data Browser

0

### DataBrowser.ResearchAllofUs.org

### Interactive tool launched in beta on May 6, 2019.

- Provides summary statistics from the program's growing database
- Open to everyone no login
- Allows participants to understand the makeup of the cohort
- Allows researchers to understand the characteristics of our participant population, explore the data types available, plan research questions

#### Search Across Data Types



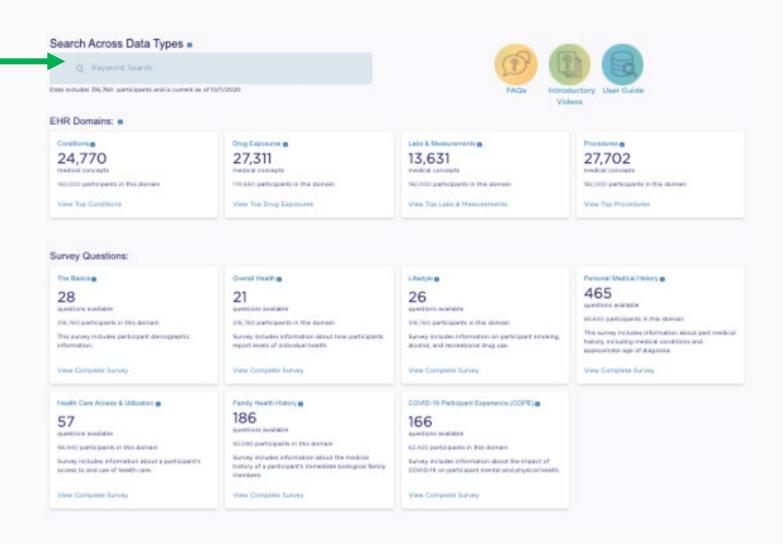


Conditions	0	Drug Exposures	Labs & Measurements ()	Procedures
<b>23,300</b> medical concepts		28,798 medical concepts	14,502 medical concepts	27,444 medical concepts
<b>201,920</b> participants domain	s in this	<b>194,420</b> participants in this domain	<b>199,040</b> participants in this domain	<b>185,580</b> participants in this domain
View Conditions		View Drug Exposures	View Labs & Measurements	View Procedures

Senomics	Physical Measurements an	nd Wearables
Genomic Variants ()	Physical Measurements ()	Fitbit
98,640 participants in the Whole	8 Physical Measurements	4 Fitbit Measurements
Genome Sequencing (WGS) dataset	<b>274,540</b> participants in this domain	<b>11,700</b> participants in this domain
165,220 participants in the Genotyping Array dataset	Participants have the option to provide a standard set of physical measurements.	Fitbit data includes heart rate and activity summaries.
View Genomic Variants	View Physical Measurements	View Fitbit

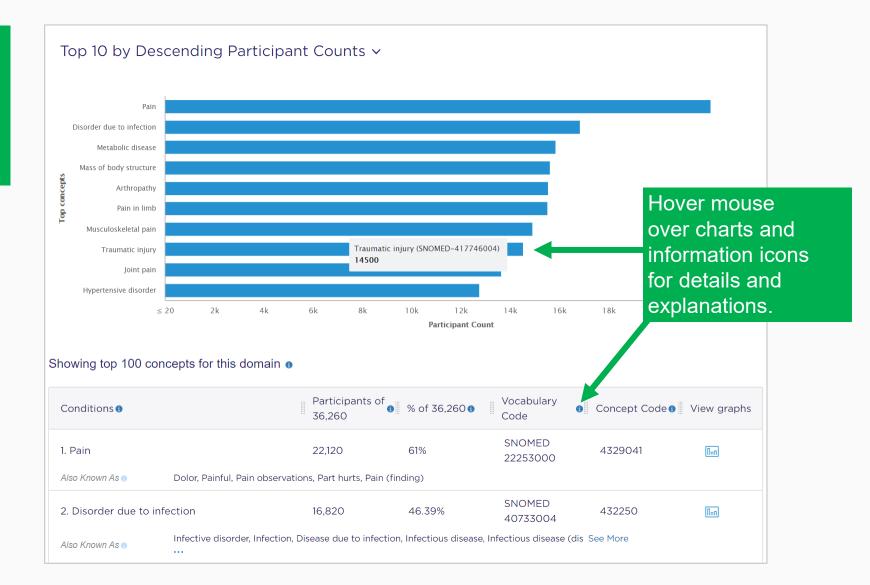
## A Quick Look at the Data Browser

Search for specific keywords or browse using the different options underneath.

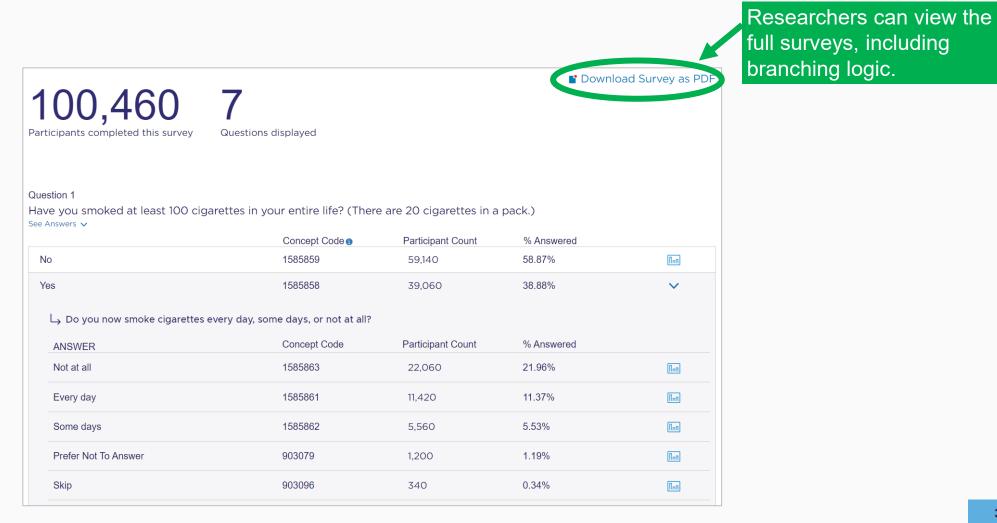


## A Quick Look at the Data Browser

Available data gives insight into the participant cohort and research opportunities.

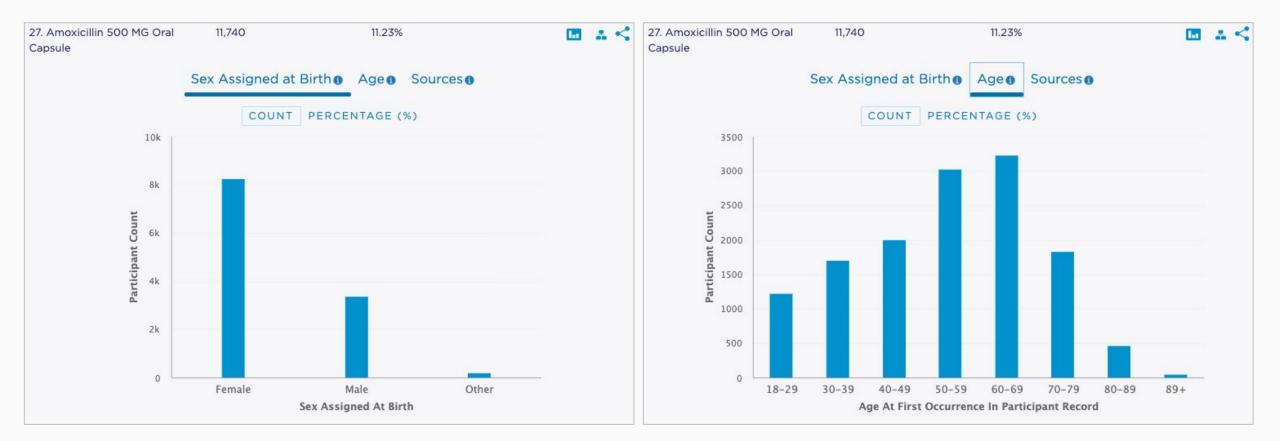


### A Quick Look at the Data Browser



### A Quick Look at the Data Browser

## Explore data breakdowns by sex assigned at birth and age.

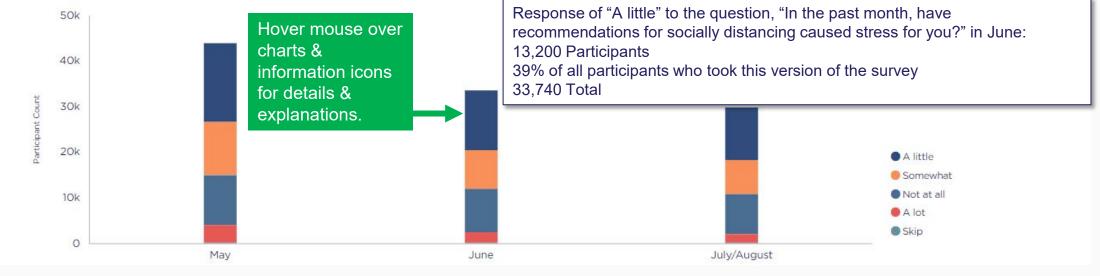


## Example: COVID-19 Participant Experience (COPE) Survey



In the past month, have recommendations for socially distancing caused stress for you?

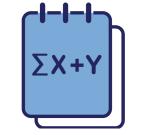
#### See Answers V



databrowser.researchallofus.org/survey/covid-19-participant-experience

## **Powerful analytical tools & user support**





**WORKSPACES** 

#### USES:

- Organizing research projects
- Collaboration
- Transparency

- **NOTEBOOKS** USES:
- Analysis
- Queries
- Uses programming languages R and Python

DATASET **BUILDER** 

USES:

- Pre-populated
- analysis • Dataset
- previews



COHORT **BUILDER** 

USES:

- Cohort creation



WORKBENCH USER **SUPPORT HUB** 

USES:

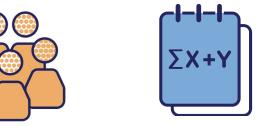
- Learning/Training
- Personalized support
- Guides

## **RESEARCH TOOLS:** Advantages and Limitations

## **Advantages**

- **POWERFUL ANALYTIC CAPABILITIES** Advanced computing potential enables the simultaneous exploration of multiple questions on a powerful scale supported by R and Python, the most widely used open-source platforms for statistical analysis, as well as HAIL and Plink, both commonly used for genomic analysis.
- **TEAM SCIENCE APPROACH** The Researcher Workbench provides the data, tools, and opportunity to come together with other researchers from different disciplines around project-specific data analysis (through collaborative workspaces, cohort-building tools, interactive notebooks, and more).
- AVAILABILITY OF SAMPLE COHORTS For replicability and to help researchers get started





Δ.		
Æ	-	
Ħ	+	
Ħ	+	
Æ		]

## **RESEARCH TOOLS:** Advantages and Limitations

## Limitations


- LEARNING CURVE WITH DATA ANALYSIS TOOLS Data analysis requires proficiency in Jupyter notebooks and ability to code in R or Python as well as HAIL and Plink. Some institutions and teams may come to the platform without a background in these tools.
- **CAPACITY** Smaller research teams may find that capacity constraints (e.g., cost, proficiency in coding tools, dependency on data scientists and/or partnerships) impact their ability to make full use of the *All of Us* platform without collaborators.
- ADDITIONAL COSTS ASSOCIATED WITH ANALYSIS OF GENOMIC DATA - While there is no cost to access the Researcher Workbench, there are computational costs for analyses incurred through Google Cloud Platform. The program provides \$300 in initial credits to registered researchers to get them started.





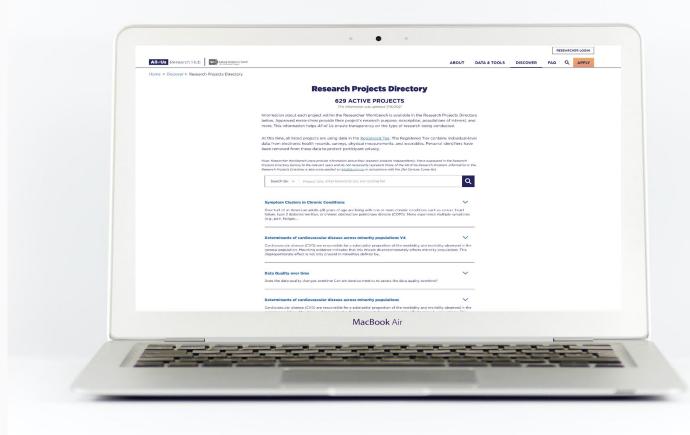
## **Engaging Diverse Researchers**

## **Building a diverse researcher cohort**



- Creating a demographically diverse researcher cohort that promotes responsible and ethical use of data, returns value to participant communities, and accelerates research impact.
- Encouraging student assemblies and earlystage investigators to bring fresh, creative perspectives & innovative research outcomes.
- Ensuring access for researchers from various institutions/organizations to establish a truly equitable resource for all.

## Explore how other researchers are using the data



researchallofus.org/explore

- Conducting prospective, retrospective, and cross-sectional analyses
- Developing improved risk assessment and prevention strategies to preempt disease
- Investigating health disparities and finding new approaches to improve health equity
- Providing earlier and more accurate diagnoses to reduce illness burden
- Increasing **wellness and resilience** and promoting healthy living
- Creating a line of sight to enable new precision treatments and interventions

### **Building a Demographically Diverse Researcher Community**

- Inviting feedback from researchers across all settings and career-stages
- **Applying recommendations from a diverse steering committee** including experts from various backgrounds and communities
- **Exploring opportunities to support team science** through a collaborative and accessible cloud-based platform
- Seeking new ways to enhance accessibility and democratize access including working to put data use agreements in place with a wide range of organizations (e.g. HBCUs, MSIs, RM1s) and encouraging students and early-stage investigators to bring fresh, creative perspectives to the dataset
- **Promoting responsible and ethical use of data**, including returning value to participant communities

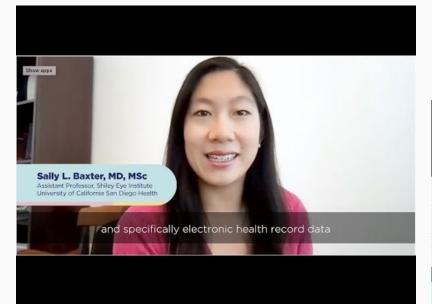
The All of Us Researcher Workbench is an iterative platform. Your input will help shape it.



**Projects** 

## **Testimonials from registered researchers**

#### Predictive analytics for glaucoma




Sally Baxter, MD, MSc Assistant Professor, Shiley Eye Institute University of California San Diego Health

#### How diverse data can power more impactful research



Jason Karnes, PharmD, PhD, BCPS, FAHA Director of Scientific Programs University of Arizona/Banner Health

## Studying health care access and utilization among adult cancer survivors



Jie Chen, PhD Professor and Division Chief, Biostatistics and Data Science Medical College of Georgia, Augusta University



## Ancillary Studies & Researcher Opportunities

## Nutrition for Precision Health, powered by the All of Us Research Program

#### Goal: to develop predictive algorithms to inform targeted dietary approaches



#### CommonFund.NIH.gov/NutritionforPrecisionHealth

## Join All of Us!

## Apply to be an *All of Us* Researcher



APPLY NOW



## Stay in touch to learn more

#### **SUBSCRIBE**

to our quarterly email newsletter and receive the latest news and insights from the *All of Us* Research Hub.

## **All of Us Researchers Convention**

A broad spectrum of researchers using *All of Us* data and tools offered through the Research Hub.

### Two-day virtual event

- Minority Student Research Symposium (March 31st)
- Science Day (April 1st)





# Summary, the All of Us Research Program

diverse biomedical

datasets of its kind

It is now available to **WHO** researchers with login.gov credentials and institutional sign-It equips researchers to off across a wide **WHY** make discoveries that range of settings it matters? will enable more precise approaches to It combines biological WHAT care, informing factors and social providers' is the All of Us Research determinants on a recommendations and **Program?** large, inclusive scale individuals' choices It is be one of the largest, richest, most

54

HOW

do l access it?

## Conclusions

- Assembling the largest, richest biomedical dataset of its kind with plans for genomic data and comprehensive clinical information
- o Successfully engaging participants as partners
- New data types continuing to be rolled out
- Ancillary studies of specific populations or disease states possible
- o Nurse researcher opportunities available
- Will facilitate research across multiple disease states and could serve as controls for disease-specific studies that lack healthy controls



## **Thank You!**



researchallofus.org



National Institutes of Health

AllofUs.nih.gov



